SIEMENS

Product data sheet 3RV2011-0AA10-ZX95



CIRCUIT-BREAKER SZ S00, FOR MOTOR PROTECTION, CLASS 10, A-REL.0.11...0.16A,N-REL.2.1A SCREW CONNECTION, STANDARD SWITCHING CAPACITY REUSABLE PACKING, PACKAGE = 43 UNITS

General technical data:				
product brand name		SIRIUS		
product designation		3RV2 circuit breaker		
Size of the circuit-breaker		S00		
Number of poles / for main current circuit		3		
Product function				
• removable terminal for auxiliary and control circuit		No		
overload protection		Yes		
phase disturbance recognition		Yes		
short-circuit to earth recognition		No		
Product component				
auxiliary switch		No		
undervoltage release mechanism		No		
• trip indicator		No		
Product extension				
auxiliary switch		Yes		
optional / motor drive		No		
Impulse voltage resistance / rated value	kV	6		
Protection class IP / on the front		IP20		
Protection against electrical shock		finger-safe		

Installation altitude / at a height over sea level / maximum	m	2,000
Resistance against shock		25g / 11 ms
Ambient temperature		
during transport	°C	-50 +80
during storage	°C	-50 +80
during operating	°C	-20 +60
Active power loss / total / typical	W	5.5
Main circuit:		
Operating voltage / rated value	V	690
Service power / at AC-3		
• at 400 V / rated value	W	40
• at 500 V / rated value	W	60
• at 690 V / rated value	W	60
Operational current / at AC-3 / at 400 V / rated value	Α	0.16
Mechanical operating cycles as operating time / of the main contacts / typical		100,000
Frequency of operation / at AC-3 / according to IEC 60947-6-2	1/h	15
Auxiliary circuit:		
Number of change-over switches / for auxiliary contacts		0
Mechanical operating cycles as operating time / of the auxiliary contacts / typical		100,000
Protection function:		
Trip class		CLASS 10
Adjustable response current / of the current-dependent overload release	Α	0.11 0.16
Breaking capacity limit short-circuit current (Icu)		
• at 400 V / rated value	Α	100,000
• at 500 V / rated value	Α	100,000
• at 690 V / rated value	Α	100,000
Safety:		
Proportion of dangerous failures		
• with high demand rate / according to SN 31920	%	40
with low demand rate / according to SN 31920	%	40
Failure rate (FIT value) / with low demand rate / according to SN 31920	FIT	50
B10 value / with high demand rate / according to SN 31920		50,000
T1 value / for proof test interval or service life / according to IEC 61508	а	10

Installation/mounting/dimensions:				
Type of mounting		screw and snap-on mounting onto 35 mm standard mounting rail according to DIN EN 60715		
mounting position		any		
Depth	mm	96		
Height	mm	97		
Width	mm	45		

Connections:				
Arrangement of electrical connectors / for main current circuit		Top and bottom		
Design of the electrical connection				
for main current circuit		screw-type terminals		
Type of the connectable conductor cross-section				
• for main contacts				
• solid		2x (0.75 2.5 mm²), 2x 4 mm²		
finely stranded				
 with conductor end processing 		2x (0.5 1.5 mm²), 2x (0.75 2.5 mm²)		
• for AWG conductors / for main contacts		2x (18 14), 2x 12		

Certificates/approvals:

General Product Approval

For use in hazardous locations

Declaration of Conformity











Test Certificates

other

Special Test Certificate Type Test
Certificates/Test
Report

Shipping Approval













Shipping Approval









other

Further information:

Information- and Download center (Catalogs, Brochures,...)

http://www.siemens.com/industrial-controls/catalogs

Industry Mall (Online ordering system)

http://www.siemens.com/industrial-controls/mall

Cax online generator:

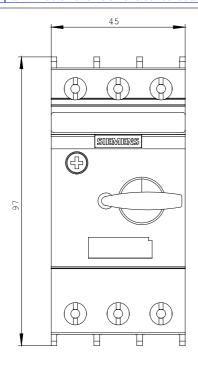
http://www.siemens.com/cax

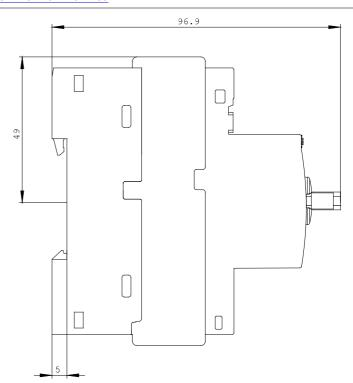
Service&Support (Manuals, Certificates, Characteristics, FAQs,...)

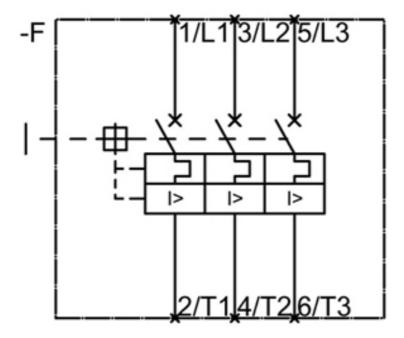
http://support.automation.siemens.com/WW/view/en/3RV2011-0AA10-ZX95/all

Image database (product images, 2D dimension drawings, 3D models, device circuit diagrams, ...)

http://www.automation.siemens.com/bilddb/cax_en.aspx?mlfb=3RV2011-0AA10-ZX95







last change: Feb 14, 2013