SIEMENS

Product data sheet

3RV2011-0DA15-ZW97



CIRCUIT-BREAKER SZ S00, FOR MOTOR PROTECTION, CLASS 10, A-REL. 0.22...0.32A, N-RELEASE4.2A SCREW CONNECTION, STANDARD SW. CAPACITY, W. TRANSVERSE AUX. SWITCH 1NO+1NC MULTI UNIT PACKAGING PACKAGE = 12 UNITS

General technical data:		
product brand name		SIRIUS
product designation		3RV2 circuit breaker
Size of the circuit-breaker		S00
Number of poles / for main current circuit		3
Product function		
 removable terminal for auxiliary and control circuit 		No
overload protection		Yes
phase disturbance recognition		Yes
short-circuit to earth recognition		No
Product component		
auxiliary switch		Yes
undervoltage release mechanism		No
trip indicator		No
Product extension		
auxiliary switch		Yes
optional / motor drive		No
Impulse voltage resistance / rated value	kV	6
Protection class IP / on the front		IP20
Protection against electrical shock		finger-safe

Installation altitude / at a height over sea level / maximum	m	2,000
•		
Resistance against shock	-	25g / 11 ms
Ambient temperature		
during transport	°C	-50 +80
during storage	°C	-50 +80
during operating	°C	-20 +60
Active power loss / total / typical	W	5
Main circuit:		
Service power / at AC-3		
• at 400 V / rated value	W	90
• at 500 V / rated value	W	120
• at 690 V / rated value	W	120
Operational current / at AC-3 / at 400 V / rated value	A	0.32
Mechanical operating cycles as operating time / of the main contacts / typical	-	100,000
Frequency of operation / at AC-3 / according to IEC 60947-6-2	1/h	15
Auxiliary circuit:		
Design of the auxiliary switch		transverse
Number of change-over switches / for auxiliary contacts	-	0
Mechanical operating cycles as operating time / of the auxiliary contacts / typical	-	100,000
Design of the fuse link / for short-circuit protection of the auxiliary switch / required	-	Fuse gL/gG: 10 A, miniature circuit breaker C 6 A (short-circuit current Ik < 400 A)
Operating current / of the auxiliary contacts / at AC-15 / at 24 V	А	2
Operating current / of the auxiliary contacts	-	
• at AC-15		
• at 230 V	А	0.5
• at DC-13		
• at 24 V	А	1
• at 60 V	А	0.15
Protection function:		
Trip class		CLASS 10
Adjustable response current / of the current-dependent overload release	A	0.22 0.32
Breaking capacity limit short-circuit current (lcu)		
• at 400 V / rated value	А	100,000
• at 500 V / rated value	А	100,000
• at 690 V / rated value	А	100,000
Safety:		

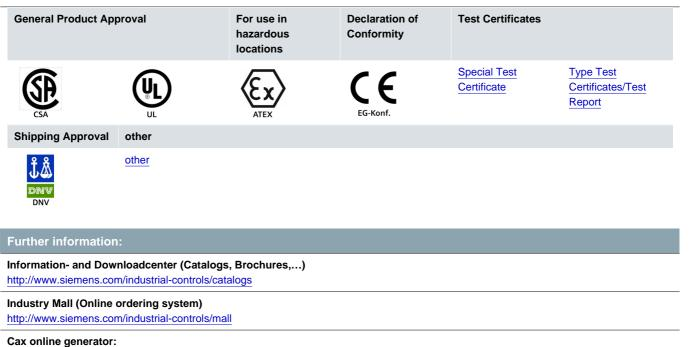
Proportion of dangerous failures		
 with high demand rate / according to SN 31920 	%	40
 with low demand rate / according to SN 31920 	%	40
Failure rate (FIT value) / with low demand rate / according to SN 31920	FIT	50
B10 value / with high demand rate / according to SN 31920		50,000
T1 value / for proof test interval or service life / according to IEC 61508	а	10

Inotallation	mounting/dimensions:	
motanation	grannenenenenenenenenenenenenenen sin sin sin sin sin sin sin sin sin si	

Type of mounting		screw and snap-on mounting onto 35 mm standard mounting rail according to DIN EN 60715
mounting position		any
Depth	mm	96
Height	mm	97
Width	mm	45

Connections:	
Arrangement of electrical connectors / for main current circuit	Top and bottom
Design of the electrical connection	
for main current circuit	screw-type terminals
 for auxiliary and control current circuit 	screw-type terminals
Type of the connectable conductor cross-section	
for main contacts	
• solid	2x (0.75 2.5 mm²), 2x 4 mm²
finely stranded	
 with conductor end processing 	2x (0.5 1.5 mm²), 2x (0.75 2.5 mm²)
 for AWG conductors / for main contacts 	2x (18 14), 2x 12
 for auxiliary contacts 	
• solid	2x (0.5 1.5 mm²), 2x (0.75 2.5 mm²)
finely stranded	
 with conductor end processing 	2x (0.5 1.5 mm²), 2x (0.75 2.5 mm²)
 for AWG conductors / for auxiliary contacts 	2x (20 16), 2x (18 14)
UL/CSA ratings:	
Contact rating designation / for auxiliary contacts / according to UL	C300 / R300

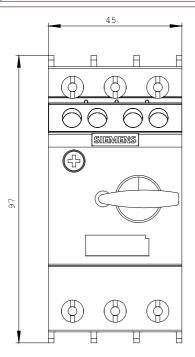
Certificates/approvals:

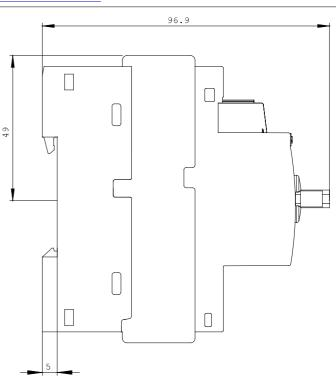


http://www.siemens.com/cax

Service&Support (Manuals, Certificates, Characteristics, FAQs,...) http://support.automation.siemens.com/WW/view/en/3RV2011-0DA15-ZW97/all

Image database (product images, 2D dimension drawings, 3D models, device circuit diagrams, ...) http://www.automation.siemens.com/bilddb/cax_en.aspx?mlfb=3RV2011-0DA15-ZW97





last change:

Feb 14, 2013